6645X2

6605X - LED 300 W



• Type: Profile spot • Source: LED 300 W • Optics: 16° to 35° zoom

• Colour temperature: Warm white

Enhanced LED performance for the ZEP2 member!

Equipped with an enhanced white LED source providing a higher light quality and output, the ZEP 660 SX2 LED profile spot can be used as a direct complement or replacement for traditional 1k or 2k units but uses only 300W of long life LED power resulting in huge cost saving. Designed with Robert Juliat's trademark qualities of ergonomic perfection, optical and mechanical excellence, ZEP2 features a smooth flat beam, an excellent colour rendering index and suit every application from the smallest theatre to the largest spectacular.

Features

- Multi-function double gate: simultaneous use of gobos and iris. Sharp focus of both gobo and shutter
- · Shutter gate: up to 8 shutters. Remove shutters for easy maintenance or tuck fully inside gate for secure transport
- User-friendly shutter-lock system: secures shutters' setting in any circumstances (locking efficient up to 4 shutters)
- Universal gobo holder: "A" size glass and metal gobo
- 90° rotating lens tube / gate / front accessories holder: rotation of the projected image is always possible – no need to move the yoke • Internal glass filter holder: long term use of durable coloured,
- dichroic or textured glass
- Remote setup: all parameters can be adjusted by RDM protocol
- · Adjustable response time: choice of fast or slow dimming for tungsten-like simulation
- DMX: 8 or 16 bit dimming and strobe function
- · Local setup: dMX address and mode, dimming curve and response time through 4-button display with automatic light switch-off
- · Control: local, DMX, wireless DMX (option)
- · Easy focus reference: graduated scale on side of the unit; fast and easy refocusing
- Tilt reference on hanging yoke: index for rapid re-positioning

Optical

- Long life: outstanding operational lifetime expectation, no need to replace lamps, low maintenance
- · SX optical system: double condenser optics for exceptional optical quality
- · Coated double condenser optical system: ensures optimal light transmission
- · Variable zoom optics: sharp focus at every beam angle. Independent control of image size and focus. Focus handles on both
- Electronic dimmer: dimming without clipping or cut-out at low intensity levels; high quality smoothing
- No colour shift: colour temperature remains the same when

Construction

- Made in France : fully manufactured in Robert Juliat premises retaining complete control over all aspects of quality
- PSU: built-in electronic flicker-free power supply for easy, plug-andplay installation
- Power connectors: neutrik® powerCON TRUE1 TOP IN and OUT connectors for daisy chaining
- Silent-running cooling fans: ideal for TV studios and opera
- Electronic thermal management system: ensures maximum performance of the system without any risk of overheating
- · Bodywork: strong sheet metal construction for durability
- · Captive knobs and handles: additional security when working at height or in transit
- · Spare parts and accessories: interchangeable across the tungsten, discharge or LED ranges, reducing running costs
- Easy access to all parts: easy cleaning and maintenance



• Lamp type: LED • Power: 247 W

LED specifications	Power [*]	Lumen output	Colour temperature	Life [*]	CRI' (min)
SUHD60 V3 WW (RJ / Osram)	247 W	22 575 lm	3000K	100 000 h	92

(*) manufacturer's data

Optics

Characteristics

• Type: Zoom

• Range: 16° to 35° (Field angle) • Focal length: 127 - 285 mm

Gel filter

· Shape: Square

• Standard size: 180x180 mm (7.1x7.1 in)

• Optional size: 185x185 mm (7.3x7.3 in)

Gobo

• Size:

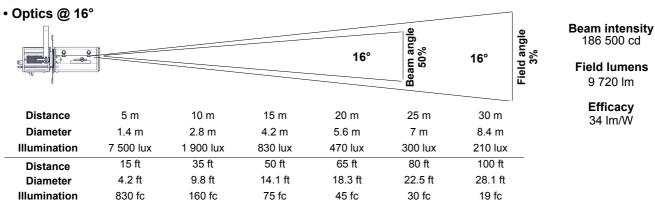
Material: Metal Glass

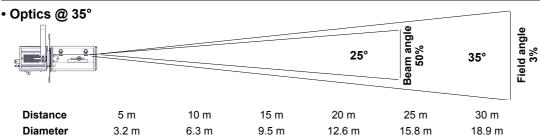




Photometrics

optics: 16°-35° / Standard





Distance	5 m	10 m	15 m	20 m	25 m	30 m
Diameter	3.2 m	6.3 m	9.5 m	12.6 m	15.8 m	18.9 m
Illumination	2 350 lux	580 lux	260 lux	150 lux	95 lux	65 lux
Distance	15 ft	35 ft	50 ft	65 ft	80 ft	100 ft
Diameter	9.5 ft	22.1 ft	31.5 ft	41 ft	50.4 ft	63.1 ft
Illumination	260 fc	48 fc	24 fc	14 fc	10 fc	6 fc

Beam intensity 57 700 cd

Field lumens 9 610 lm

Efficacy 34 lm/W

Remote control

USITT DMX512-A · Data protocol:

RDM

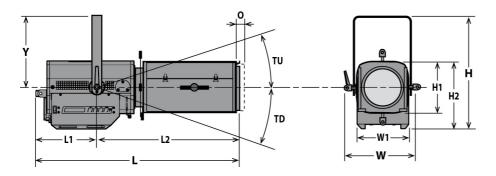
- Data IN connector: 5 pins XLR male
- Data OUT connector 5 pins XLR femelle





DMX chart:		
Mode 1 (1 channels)	Mode 2 (4 channels)	Mode 3 (5 channels)
Dimmer	Dimmer	Dimmer
	Dimmer fine	Dimmer fine
	-	-
	Strobe	Strobe
		Dimmer master

Dimensions and weight



Weight: 18 kg (39.6 lbs)

Height	Length	Width	Yoke	Tilt	Option
,	L= 810 mm (31.9 in) L1= 241 mm (9.5 in) L2= 569 mm (22.4 in)	W= 330 mm (13 in) W1= 208 mm (8.2 in)	Y= 280 mm (11 in)	TU= 60° TD= 90°	O= 25 mm (1 in)

Shipping

20.4 kg (44.9 lbs) • Weight :

• Volume : .16 m³ (5.65 ft³)

Installation

• Minimum distance to illuminated surface: 0.7 m (2.3 ft)

· Operating position:



Warranty

• Fixture: 3 years - Source: 5 years See General Sales Condition on website

Approvals

Acoustics

• Noise level: < 24,9 dB(A)

Construction

· Housing: Steel sheet - Aluminium

• Colour: Black

· Cooling: Low noise variable fan

• Maximum ambient temperature (Ta): 40°C (104°F) • Maximum case temperature (Tc): 70°C (158°F)
• Total heat dissipation: 976 BTU/h

Ingress Protection (IP) rating: IP20

Electrical compatibility

• 220/230 V - 50 Hz • 220/230 V - 60 Hz • 245 V - 50 Hz • 100 V - 50 Hz • 100 V - 60 Hz • 110/120 V - 60 Hz

• 208 V - 60 Hz Selector: automatic detection

Power input



- Type: removable power cord with Neutrik powerCON TRUE1 TOP connector (included)
- Cable: H07RNF 3G1.5 • Length: 3 m (9.8 ft)
- Power connector: CEE 7/7 (2P+E NF/Schuko)

Power consumption

Voltage	Frequency	Current	Power	Power factor	
230 V	50 Hz	1.3 A	286 W	0.97	
120 V	60 Hz	2.5 A	291 W	0.99	
100 V	60 Hz	3 A	295 W	0.99	

Power Supply Unit

- PSU: Internal Electronic PSU Flicker free with PFC
- Control: Local / DMX
- Protection: Mains: 4A 1P1D breaker UL /
- Power thru: Neutrik powerCON TRUE1 TOP Maximum of 10 units (230 V) / 5 units (120 V)

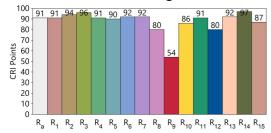
Model		
664SX2 WW	LED 300 W Profile spot - 664SX2 WW ZEP2 - Warm White - 16/35°	
Options		
CAV600	Double slot front cassette for 180x180mm accessories	
CAV600E	Double slot front cassette for 185x185mm accessories	
PCP1716A	16A blue 2P+E 6h IEC60309 power connector	
W-DMX/Z	W-DMX wireless DMX	
Accessories		
D8	Shutter for SX series 4 included	
PF500M2	180x180mm metal filter holder 1 included	
SGUX	Universal "A" size gobo-holder (metal, glass, frosted glass) 1 included	
IWSX755	Drop-in iris (monoplane) with holder - Poids: 0.26 Kg	Second Se
D8	Shutter for SX series	
PF600M2	185x185mm metal filter holder	
G500	180x180mm safety grid	
CAV600A	Double slot front cassette for 180x180mm accessories - Poids: 0.43 Kg	
CAV600AE	Double slot front cassette for 185x185mm accessories - Poids: 0.45 Kg	
VD120	120x120mm frosted glass	
FCD600	Angled yoke	
TH600	180x180mm "Top hat" (without safety cable) - ø150mm / 150mm long	

DMXcat	Bluetooth DMX/RDM Multifunction test tool - City Theatrical DMXcat®	
876	Hook clamp 40x10mm with 28mm M10 screw for Ø35 to 50mm pipes - SWL: 50Kg - Poids: 1.25 Kg	
880	Hook clamp 40x10mm with 28mm M10 screw for Ø50 to 63mm pipes - SWL: 50Kg - Poids: 1.36 Kg	
CS2	Safety cable Ø3 mm L= 600mm - SWL: 75 Kg	

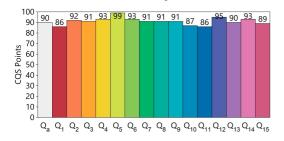
Light quality report

ССТ	DeltaUV	CRI Ra	CRI R9	CQS Qa	TM30-18 Rf	TM30-18 Rg	TLCI
3 140K	-0.0007	91	54	90	91	100	89

CRI - CIE Colour Rendering Index

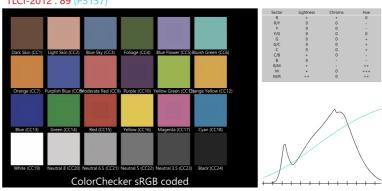


CQS - NIST Colour Quality Scale



TLCI - Television Lighting Consistency Index

Test : CCT = P3137 (-0.1) TLCI-2012 : 89 (P3137)



ANSI/IES TM-30-18 Colour Rendition Report

