0Z - 1169

COMPACT - LED 500 W



- Type: Followspot
- Source: LED 600 W
- Optics: 7° to 14.5° zoom
- Colour temperature: Cool White

Too bright to ignore !

Oz is proof that Robert Juliat continues to lead the way in followspot design ! The new dynamic long-throw model features an exclusive 600W cool white LED source and is the first professional LED followspot able to deliver a high output comparable with that of 1200W discharge followspots. With its compact dimension, silent operation, smooth electronic dimming and the benefits of no lamp change and powerful output, Oz is the perfect front of house spot for larger venues and full size theatres.

Features

- Fully closing iris cassette: removable for fast, easy replacement; protective backplate for extended lifespan
- Universal adjustable gobo holder: "A" size glass and metal gobos
- Ergonomic dimmer control: one-handed dim, pan and tilt
- Local control: light intensity adjustment through built-in
- potentiometer
- Frost filter: on flip lever for quick soft-edge beam effect

 Horizontal chopper (optional): for masking control in TV studios and wide stages

- Internal glass filter holder: long term use of durable coloured, dichroic or textured glass
- Individually removable colour frame: gels replaced easily while colour cassette remains in place
- Colour changer: 6-way, self-cancelling boomerang colour-changer
- USB connector: for connection of additional accessories
- · Adjustable response time: choice of fast or slow dimming for
- tungsten-like simulation adjustment by DMX protocol

Universal data control: compatible with DMX, RDM, Art-Net, sACN protocols

- Remote setup: all parameters can be adjusted by RDM protocol
- Local setup: DMX address and mode, dimming curve and response time through 4-button display with automatic light switch-off
- Control: local and DMX
- Dimming parameters: choice of square or linear dimming curves
- DMX: 8 or 16 bit dimming, response time and strobe function
- Easy focus reference: graduated scale on side of the unit; fast and easy refocusing
- · Adjustable yoke (optional): for optimum overhead positioning
- Fine balance: precision positioning and smooth operation even with the smallest movements

• Stand: perfectly weighted for maximum stability with smooth rotation for optimum performance. Easy set up; triple safety system for extra security

Optical

- Long life: outstanding operational lifetime expectation, no need to replace lamps, low maintenance
- **High output:** comparable to 1200W discharge followspots
- Gobo : excellent gobo projection
- Optical quality: smooth flat beam, no hot spot
- Variable zoom optics: sharp focus at every beam angle.
- Independent control of image size and focus.
- Electronic dimmer: dimming without clipping or cut-out at low intensity levels; high quality smoothing

• No colour shift: colour temperature remains the same when dimming

Construction

• Made in France : fully manufactured in Robert Juliat premises retaining complete control over all aspects of quality

• **PSU:** built-in electronic flicker-free power supply for easy, plug-and-play installation

• Power connectors: compatible powerCON® TRUE1 IN and OUT connectors for daisy chaining

• Silent-running cooling fans: ideal for TV studios and opera houses

• Electronic thermal management system: ensures maximum performance of the system without any risk of overheating

· Bodywork: strong sheet metal construction for durability

• Ergonomic wrap-around handle: comfort, safety and practicality from all operating positions

· Moving parts: smooth at all times, even when hot

• Captive knobs and handles: additional security when working at height or in transit

· Easy access to all parts: easy cleaning and maintenance

Picture:

DSEN289_1169 - 03/04/2025 Robert Juliat reserves the right to change or alter any of the items detailed on this page, to increase or improve manufacturing techniques without prior notice. **Robert Juliat S.A.S., 32 rue de Beaumont, 60530 Fresnoy-en-Thelle - France Telephone : +33 (0)3 44 26 51 89 - info@robertjuliat.fr - www.robertjuliat.com**

ROBERT JULIAT

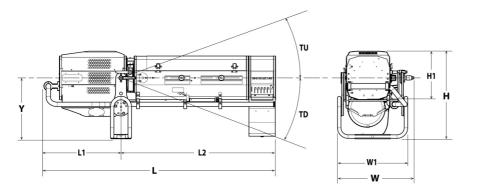
• Lamp type: LED • Power: 600 W

LED specificat	ions	Powe		umen utput [*]	Colour temperature ⁻		Life⁺	CRI [°] (min)
LED 600W		600	W 32	500 lm	6000K	20	000 h	91
Optics								(*) manufacturer's da
Characteristic	S	Ge	l filter			Gobo		
• Type: Zoom		• SI	nape:	Circle		• Size:	A	
 Range: 7° to 14 Focal length: 2) • S1	andard size	: 210 mm (8.3	in)	• Mate		Aetal Glass 100 mm Maximum image
								*Maximum image
Photometrics								
optics: 7°-14,5° / Standa	ırd							
	rd]	
optics: 7°-14,5° / Standa	rd			6.9°	Beam angle 50%	7.1°	Field angle 3%	Beam intensity 1 375 000 cd Field lumens 12 850 lm
optics: 7°-14,5° / Standa	rd 15 m	20 m	25 m	6.9° 30 m	Beam angle 50% mgg	7.1°	Field angle 3%	1 375 000 cd Field lumens 12 850 lm Efficacy
optics: 7°-14,5° / Standa • Optics @ 7°		20 m 2.5 m	25 m 3.1 m				Field angle 3%	1 375 000 cd Field lumens 12 850 lm
optics: 7°-14,5° / Standa • Optics @ 7° • Distance	15 m			30 m	35 m	40 m	Field angle 3%	1 375 000 cd Field lumens 12 850 lm Efficacy
optics: 7°-14,5° / Standa • Optics @ 7° Distance Diameter	15 m 1.9 m	2.5 m	3.1 m	30 m 3.7 m	35 m 4.3 m	40 m 5 m	Field angle 3%	1 375 000 cd Field lumens 12 850 lm Efficacy
optics: 7°-14,5° / Standa • Optics @ 7° Distance Diameter Illumination	15 m 1.9 m 6 200 lux	2.5 m 3 450 lux	3.1 m 2 250 lux	30 m 3.7 m 1 550 lux	35 m 4.3 m 1 150 lux	40 m 5 m 860 lux	Field angle 3%	1 375 000 cd Field lumens 12 850 lm Efficacy

				13.4°	Beam angle 50%	13.8°	Field angle 3%	Beam intensity 426 500 cd Field lumens 15 400 lm
Distance	15 m	20 m	25 m	30 m	35 m	40 m	I	Efficacy 22 lm/W
Diameter	3.6 m	4.8 m	6.1 m	7.3 m	8.5 m	9.7 m		22 111/ VV
Illumination	1 900 lux	1 100 lux	690 lux	480 lux	350 lux	270 lux		
Distance	50 ft	65 ft	80 ft	100 ft	115 ft	130 ft		
Diameter	12.1 ft	15.7 ft	19.4 ft	24.2 ft	27.8 ft	31.5 ft		
Illumination	180 fc	110 fc	70 fc	43 fc	33 fc	26 fc		

Remote control

RDM / Art-Net / sACN • Data OUT connector 5 pins XLR female • DMX chart: Mode 1 (1 channels) Mode 2 (2 channels) Mode 3 (5 channels) Mode 4 (6 channels) Mode 5 (6 channels)
Mode 1 (1 channels) Mode 2 (2 channels) Mode 3 (5 channels) Mode 4 (6 channels) Mode 5 (6 channels) Mode 6 (8 channels)
Dimmer Dimmer Dimmer Dimmer Dimmer
Dimmer fine Strobe duration Dimmer fine Master dimmer Dimmer fine
Strobe speed Strobe duration Strobe duration Master dimmer
Response time Strobe speed Strobe speed Master dimmer fine
Control mode Response time Response time Strobe duration
Control mode Control mode Strobe speed
Response time
Control mode



Weight: 41 kg (90.2 lbs)

Height	Length	Width	Yoke	Tilt	Option
H= 480 mm (18.9 in) H1= 375 mm (14.8 in)	· · · ·	W= 418 mm (16.5 in) W1= 350 mm (13.8 in)	()	TU= 35° TD= 45°	TO= 65°

Shipping

55 kg (121 lbs) • Weight :

 Volume : .39 m³ (13.62 ft³)

Installation

• Minimum distance to illuminated surface: 1.5 m (4.9 ft)

• Operating position:



Warranty

• Fixture: 3 years See General Sales Condition on website

Acoustics

• Noise level: < 39,9 dB(A)



Construction

- · Housing: Steel sheet Aluminium
- · Colour: Black
- · Cooling: Variable fans
- Maximum ambient temperature (Ta): 40°C (104°F)
- Maximum case temperature (Tc): 65°C (149°F)
 Total heat dissipation: 2 184 BTU/h
- Ingress Protection (IP) rating: IP20

Electrical compatibility

- 220/230 V 50 Hz • 220/230 V - 60 Hz
- 245 V 50 Hz

• 100 V - 50 Hz

- 100 V 60 Hz • 110/120 V - 60 Hz
- 208 V 60 Hz
- Selector: automatic detection

Power input



- Type: removable power cord with compatible powerCON® TRUE1 connector (included)
- Cable: H07RNF 3G1.5
- Length: 3 m (9.8 ft)
- Power connector: CEE 7/7 (2P+E NF/Schuko)

Power consumption

Voltage	Frequency	Current	Power	Power factor	
230 V	50 Hz	2.8 A	640 W	0.99	
120 V	60 Hz	5.5 A	649 W	0.99	
100 V	60 Hz	6.7 A	655 W	0.99	

Power Supply Unit

- PSU: Internal Electronic PSU Flicker free with PFC
- Control: Local / DMX
- Protection: Mains: 10A 1P1D breaker UL /
- Power thru: compatible powerCON® TRUE1 Maximum of 5 units (230 V) / 2 units (120 V)

Model

1169	LED 600 W Followspot - 1169 Oz - Cool White - 7/14.5°	
Options		
PCP1716A	16A blue 2P+E 6h IEC60309 power connector	
FRO/1117PV	Heavy duty adjustable yoke	
FRO/SMEPV	Heavy duty adjustable yoke equipped with TILT SpotMe sensor (E type)	
PG80	Ø80mm chopper kit (G80+ GR120+ adaptation kit)	
M210TM	6 ways "push/pull" colour changer	
CAV700P1	Double slot front cassette for 215x215mm accessories (instead of "boomerang" colour changer)	
CAG/CL	Left side controls option for Oz & Alice (Iris/Dimmer/Frost/Colour changer/Display)	
FC1169	Flight-case for Oz & Alice / GT stand / accessories - Dim: 1340x710x700mm - Weight: 55 Kg	a la

Accessories

CCU1	Full closing iris cassette - Ø72mm - Weight: 1.33 Kg 1 included	S- 0
PF1011	Ø210 mm metal filter holder 6 included	\bigcirc
SGUP2	Universal "A" size gobo-holder (metal, glass, frosted glass) 1 included	(E)
VDM100	Ø97mm frosted glass with holder 1 included	
M210B	6 ways "boomerang" colour changer - Weight: 3.36 Kg 1 included	
CCU1SM	Full closing iris cassette with position sensor for SpotMe system - Ø72mm	0:
GT4000	Tripod stand with safety chain - SWL: 130 Kg - max. height: 1030 mm - Weight: 7.91 Kg	THE REAL PROPERTY IN THE REAL PROPERTY INTO THE REAL PROPERTY INTE THE REAL PROPERTY INTE THE
GT4000RSM	Tripod stand with ball head rotation with security chain and SpotMe PAN sensor - SWL: 130 Kg - max. height: 1030 mm	
		9 9 11

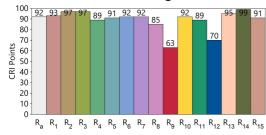
GT4000S	Tripod stand without safety chain - SWL: 130 Kg - max. height: 1030 mm - Weight: 8.65 Kg	
JPP	Monopod stand for overhead followspot - Weight: 3.6 Kg	
T1000	TV spigot with followspots swivel head - Weight: 1.82 Kg	P
T4000	Followspot mount for Ø50mm pipe (suspension or overhead) - SWL= 100 Kg - Weight: 4.88 Kg	
T4000RSM	Followspot mount with ball head rotation and SpotMe PAN sensor - SWL = 100 Kg - Weight: 8.53 Kg	
CAV700A	Double slot front cassette for 215x215mm accessories - Weight: 0.52 Kg	
FCM100R	Ø97mm 1/2 CTO correction filter (Rosco #3408) with holder	
VD120	120x120mm frosted glass	
FRO/1017PD	Heavy duty adjustable yoke - Weight: 4.33 Kg	
FRO/SMEPD	Heavy duty adjustable yoke equipped with TILT SpotMe sensor (E type)	
G80	Ø80mm horizontal chopper - Weight: 0.37 Kg	
GR120	Slot reducer for SGUP gobo holder (if PG80 option) - Weight: 0.2 Kg	
Kit G80	Ø80mm chopper kit (G80+ GR120+ adaptation kit) - Weight: 0.69 Kg	
M210T	6 ways "push/pull" colour changer - Weight: 3.67 Kg	and the second s
M210TVCL	Light shield for M210T push/pull colour changer - Weight: 1.98 Kg	
BK/E1	Extra weight kit for BK1 (0,5 Kg) - Weight: 0.5 Kg	
BK1	Followspot balancing kit (including 1 Kg counterweights) - Weight: 2.05 Kg	
Kit TELRAD	Telrad followspot sight with raiser and universal mounting kit - Weight: 1.23 Kg	
SDUP	Followspot cue sheet holder with universal mounting kit	

TCSM	SpotMe calibration tool kit	and the second
DMXcat	Bluetooth DMX/RDM Multifunction test tool - City Theatrical DMXcat®	
Maestro	Maestro server for SpotMe - rackable unit: 1U - half 19" - Weight: 1.2 Kg	tation of the

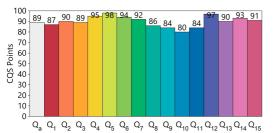
Light quality report

ССТ	DeltaUV	CRI Ra	CRI R9	CQS Qa	TM30-18 Rf	TM30-18 Rg	TLCI
5 760K	0.0003	92	63	89	89	96	90

CRI - CIE Colour Rendering Index

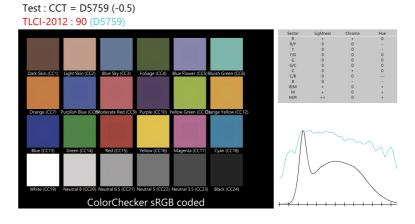


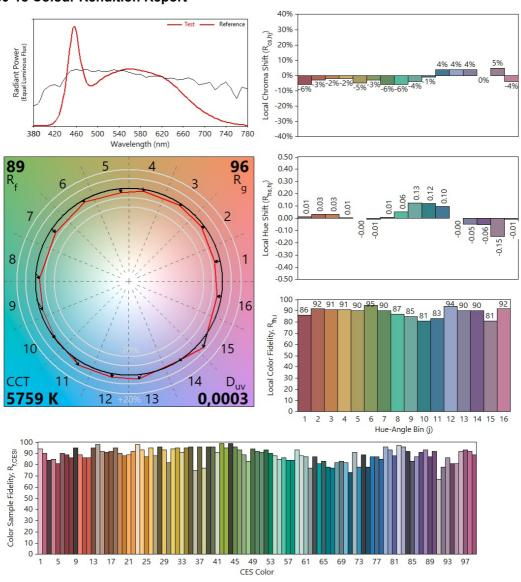
CQS - NIST Colour Quality Scale



ANSI/IES TM-30-18 Colour Rendition Report

TLCI - Television Lighting Consistency Index





Colours are for visual orientation purposes only. Created with the IES TM-30-18 Calculator Version 2.00